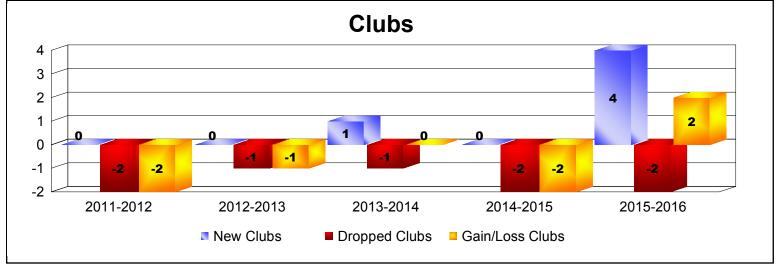
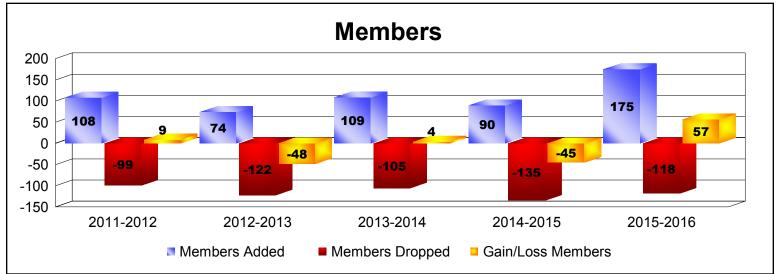
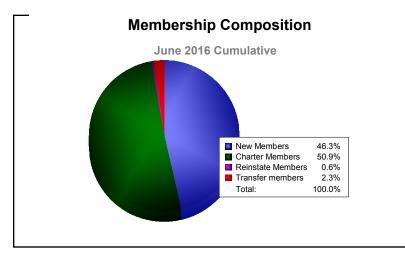
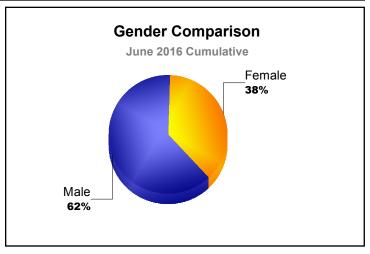
District O 5 As of June 2016 Cumulative

Year	New Clubs	Dropped Clubs	Gain/ Loss Clubs	New Members	Charter Members	Reinstate Members	Transfer Members	Total Member Added	Total Members Dropped	Gain/ Loss Members
2011-2012	0	-2	-2	105	0	2	1	108	-99	9
2012-2013	0	-1	-1	71	0	1	2	74	-122	-48
2013-2014	1	-1	0	75	24	10	0	109	-105	4
2014-2015	0	-2	-2	76	4	8	2	90	-135	-45
2015-2016	4	-2	2	81	89	1	4	175	-118	57
Average	1	-2	-1	82	23	4	2	111	-116	-5









MBR0065 Page 1 of 1 9/15/2016 10:46:44AM